



Measurements of the Correlation between Reconstructed Jets and the Reaction Plane in STAR at RHIC

Alice Ohlson Yale University For the STAR Collaboration

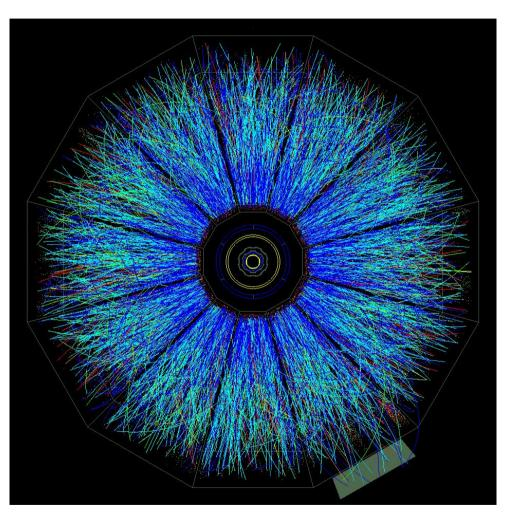




15 August 2012

Outline

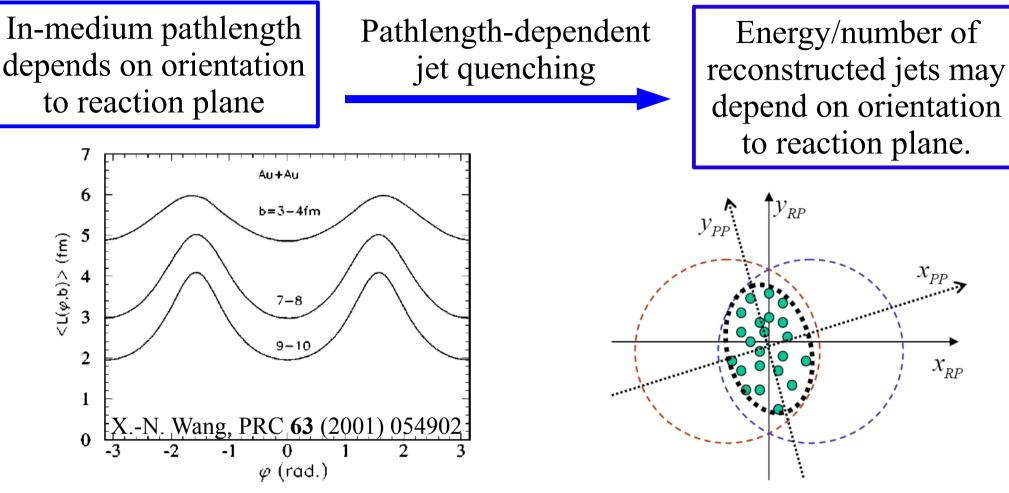
- What is jet v_2 ?
- Measuring Jet v_2
- Jets in STAR
- Artificial Sources of Anisotropy
 - \rightarrow Background Fluctuations
 - \rightarrow Biased Event Plane
- Jet v_2 and trigger v_2
- Jet v_2 vs Centrality
- Jet v_2 vs Reconstructed Jet p_T
- Conclusions





What is Jet v_2 ?





- "Jet v_2 " \rightarrow correlation between *reconstructed* jets and the reaction plane (or 2nd -order participant plane)
- "Jet v_2 " \neq "Jet flow"



- Why measure Jet v_2 ?
 - \rightarrow Information about pathlength-dependent parton energy loss
 - \rightarrow Information about jet-finding techniques and biases
 - \rightarrow Necessary for background subtraction in jet-hadron correlations
- How to measure jet v_2 :

$$v_2^{\text{jet}} = \frac{\left\langle \cos\left(2(\phi_{\text{jet}} - \Psi_{\text{EP}})\right) \right\rangle}{Res}$$



- Why measure Jet v_2 ?
 - \rightarrow Information about pathlength-dependent parton energy loss
 - \rightarrow Information about jet-finding techniques and biases
 - \rightarrow Necessary for background subtraction in jet-hadron correlations
- How to measure jet v_2 :

1) Angle of reconstructed jet axis

$$v_2^{\text{jet}} = \frac{\left\langle \cos\left(2(\phi_{\text{jet}} - \Psi_{\text{EP}})\right) \right\rangle}{Res}$$



- Why measure Jet v_2 ?
 - \rightarrow Information about pathlength-dependent parton energy loss
 - \rightarrow Information about jet-finding techniques and biases
 - \rightarrow Necessary for background subtraction in jet-hadron correlations
- How to measure jet v_2 :

$$v_2^{\text{jet}} = \frac{\left\langle \cos\left(2(\phi_{\text{jet}} - \Psi_{\text{EP}})\right) \right\rangle}{Res}$$

1) Angle of reconstructed jet axis 2) Azimuthal angle of event plane $\Psi_{\rm EP} = \frac{1}{2} \tan^{-1} \left(\frac{\sum_i w_i \sin(2\phi_i)}{\sum_i w_i \cos(2\phi_i)} \right)$



- Why measure Jet v_2 ?
 - \rightarrow Information about pathlength-dependent parton energy loss
 - \rightarrow Information about jet-finding techniques and biases
 - \rightarrow Necessary for background subtraction in jet-hadron correlations
- How to measure jet v_2 :

$$v_2^{\text{jet}} = \frac{\left\langle \cos\left(2(\phi_{\text{jet}} - \Psi_{\text{EP}})\right) \right\rangle}{Res}$$

1) Angle of reconstructed jet axis 2) Azimuthal angle of event plane $\Psi_{\rm EP} = \frac{1}{2} \tan^{-1} \left(\frac{\sum_i w_i \sin(2\phi_i)}{\sum_i w_i \cos(2\phi_i)} \right)$

3) Event plane resolution

Jets at STAR



Run 7 Au+Au $\sqrt{s_{_{NN}}} = 200 \text{ GeV}$ High Tower (HT) TriggerOnline TriggerTrigger Jets found with Anti-k_T algorithm [1]
(R = 0.4, $p_T^{\text{track,tower}} > 2 \text{ GeV/c}$).Online Trigger
 $E_T > 5.4 \text{ GeV}$ in one tower
 $\Delta \phi \ge \Delta \eta = 0.05 \ge 0.05$
Offline cut: $E_T > 5.5 \text{ GeV}$ [1] M. Cacciari and G. Salam, Phys. Lett. B 641, 57 (2006)Online Trigger
 $D_T > 5.5 \text{ GeV}$

Au+Au 0-20% $p_{t,iet}^{rec} \approx 22 \text{ GeV/}c$ **STAR Preliminary** 10 p_T per grid cell (GeV) 8 4 b.8.6.4.2 η -b.2.4.6.8 -1 0 3 Φ

Artificial Sources of Anisotropy

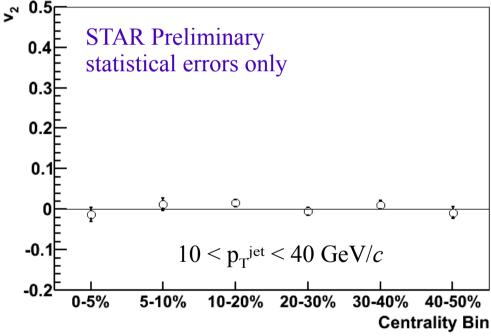


- Background Fluctuations and the Jet Energy Scale Background particles (with $p_T > 2 \text{ GeV}/c$) with significant v_2 are more likely to be clustered into the jet cone in-plane versus out-of-plane
 - \rightarrow more low-p_T jets reconstructed with a higher p_T
 - \rightarrow increased number of in-plane jets in a fixed reconstructed jet p_T range
- Biased Event Plane

Jet fragments included in event plane calculation \rightarrow event plane pulled towards jet

Background Fluctuations

- STAR
- Embed p+p HT jets isotropically into Au+Au minimum bias events
- Reconstruct p_T of p+p jet before and after embedding
- Correlate reconstructed jet axis with event plane of Au+Au event
- Calculate jet v_2 for a given range in jet p_T

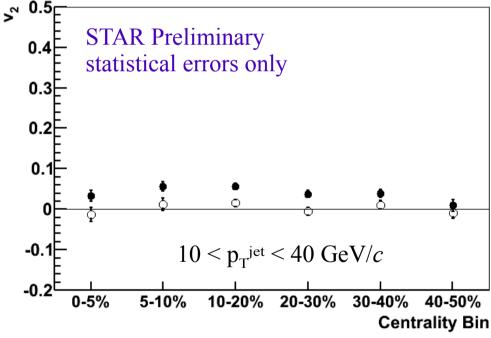


Jet Definition: HT trigger $E_T > 5.5$ GeV constituent $p_T^{cut} = 2$ GeV/c

 \circ jet p_T calculated before embedding

Background Fluctuations

- Embed p+p HT jets isotropically into Au+Au minimum bias events
- Reconstruct p_T of p+p jet before and after embedding
- Correlate reconstructed jet axis with event plane of Au+Au event
- Calculate jet v_2 for a given range in jet p_T

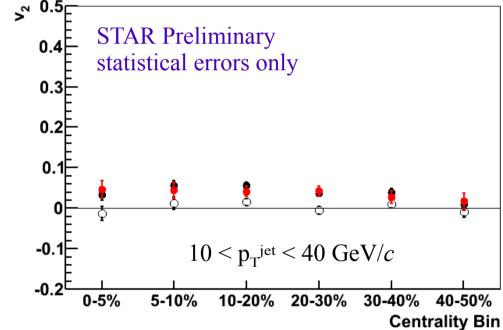


Jet Definition: HT trigger $E_T > 5.5$ GeV constituent $p_T^{cut} = 2$ GeV/c

- \circ jet p_T calculated before embedding
- jet p_T calculated after embedding

Background Fluctuations

- Embed p+p HT jets isotropically into Au+Au minimum bias events
- Reconstruct p_T of p+p jet before and after embedding
- Correlate reconstructed jet axis with event plane of Au+Au event
- Calculate jet v_2 for a given range in jet p_T

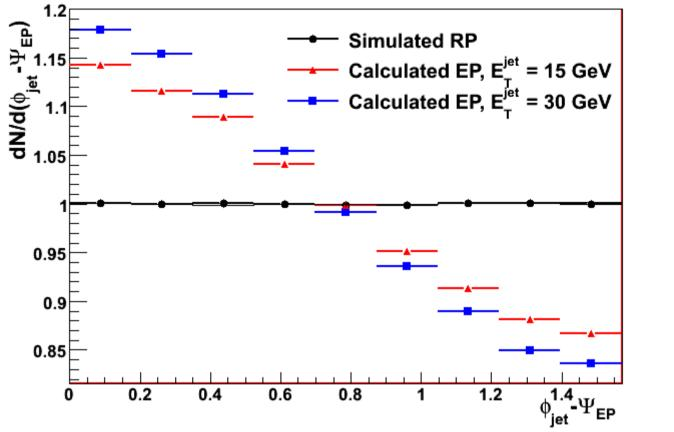


Jet Definition: HT trigger $E_T > 5.5$ GeV constituent $p_T^{cut} = 2$ GeV/c

- $\circ~$ jet $p_{\rm T}$ calculated before embedding
- jet p_T calculated after embedding
- difference
- Artificial jet v_2 caused by background fluctuations is ~ 4%
- Subtract from measured jet v_2 values.

Jet – Event Plane Bias



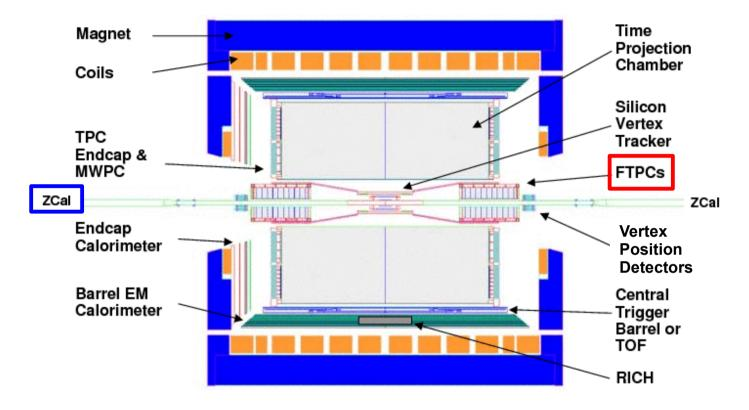


Simulation: PYTHIA jets embedded in thermal background

- Calculating the event plane at mid-rapidity leads to significant jet event plane bias!
- Need to determine event plane at forward rapidities to measure jet v₂ at mid-rapidity...

STAR Forward Capabilities

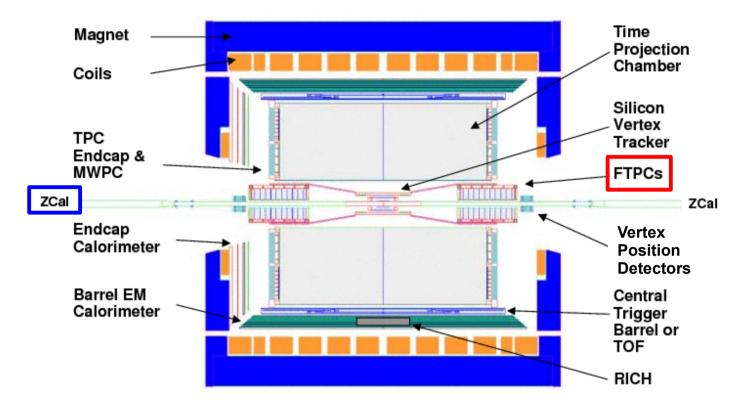




Zero Degree Calorimeter – Shower Maximum Detectors \rightarrow Spectator neutrons $|\eta| > 6.3$ Forward Time Projection Chambers \rightarrow Charged particle tracks $2.8 < |\eta| < 3.7$

STAR Forward Capabilities





Zero Degree Calorimeter – Shower Maximum Detectors \rightarrow Spectator neutrons $|\eta| > 6.3$ $|\Delta \eta| > 5.7$

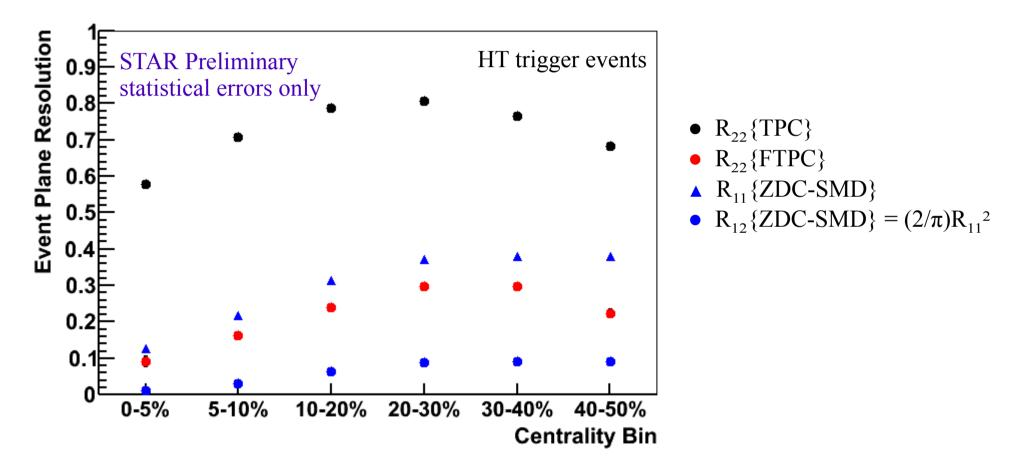
Forward Time Projection Chambers \rightarrow Charged particle tracks $2.8 < |\eta| < 3.7$

 $|\Delta \eta| > 2.2$

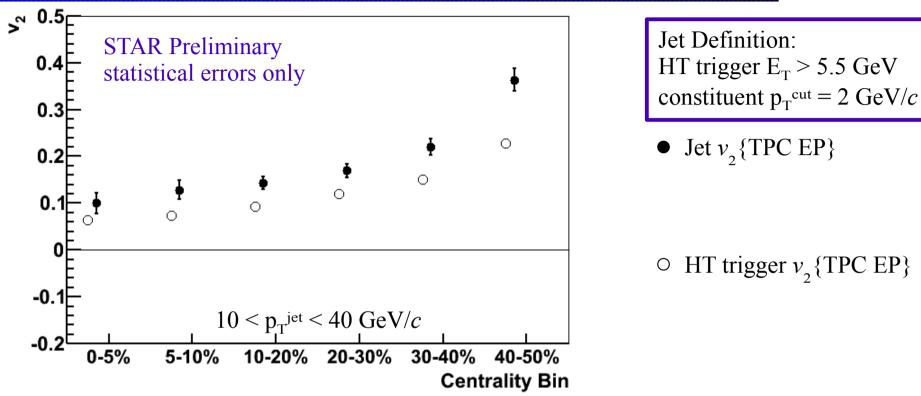
.7 $|\eta_{jet}| < 0.6$

Event Plane Resolution

- Resolution determined from sub-event plane method
- Mixed harmonics: measure v_2 {ZDC-SMD} with respect to Ψ_1

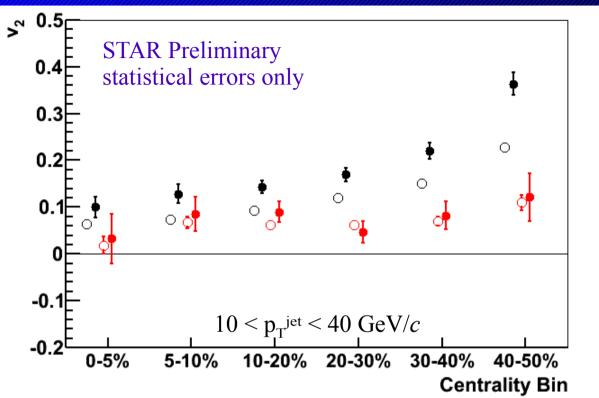


Jet v_2 and Trigger v_2



• Jet v_2 {TPC} > HT v_2 {TPC} \rightarrow Jet – event plane bias is more significant when jets have additional high-p_T fragments

Jet v_2 and Trigger v_2





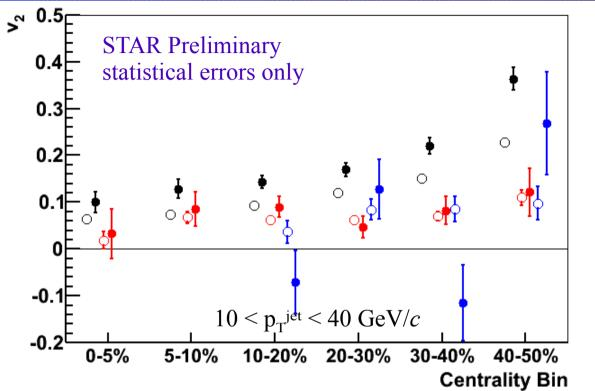
Jet Definition: HT trigger $E_T > 5.5 \text{ GeV}$ constituent $p_T^{cut} = 2 \text{ GeV}/c$

• Jet v_2 {TPC EP}

• Jet v_2 {FTPC EP}

- HT trigger v_2 {TPC EP}
- HT trigger v_2 {FTPC EP}
- Jet v_2 {TPC} > HT v_2 {TPC} \rightarrow Jet event plane bias is more significant when jets have additional high-p_T fragments
- Jet v_2 {FTPC} ~ HT v_2 {FTPC} \rightarrow Surface bias / bias towards unmodified jets is largely driven by high-p_T trigger requirement

Jet v_2 and Trigger v_2





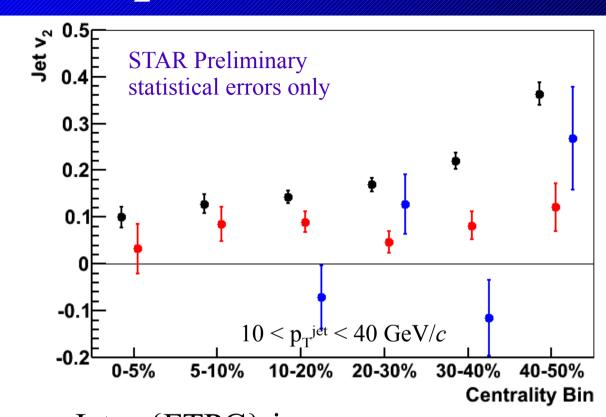
Jet Definition: HT trigger $E_T > 5.5 \text{ GeV}$ constituent $p_T^{cut} = 2 \text{ GeV}/c$

- Jet v_2 {TPC EP}
- Jet v_2 {FTPC EP}
- Jet v_2 {ZDC-SMD EP}
- HT trigger v_2 {TPC EP}
- HT trigger v_2 {FTPC EP}

• HT trigger v_2 {ZDC-SMD EP}

- Jet v_2 {TPC} > HT v_2 {TPC} \rightarrow Jet event plane bias is more significant when jets have additional high-p_T fragments
- Jet v_2 {FTPC} ~ HT v_2 {FTPC} \rightarrow Surface bias / bias towards unmodified jets is largely driven by high-p_T trigger requirement
- HT v_2 {ZDC-SMD EP} > 0

Jet v_2 vs Centrality



STAR

Jet Definition: HT trigger $E_T > 5.5 \text{ GeV}$ constituent $p_T^{cut} = 2 \text{ GeV}/c$

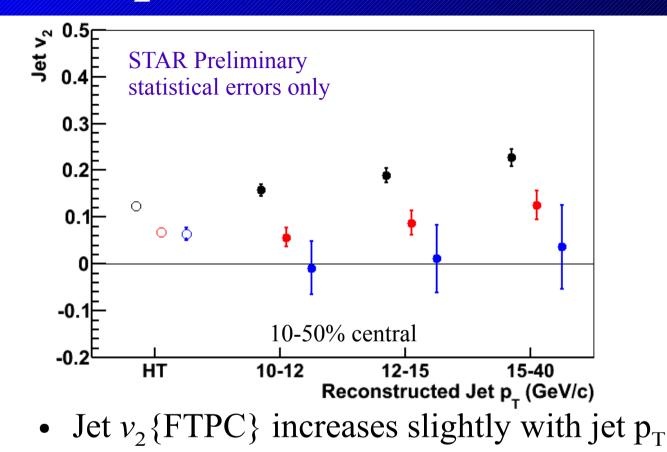
- Jet v_2 {TPC EP}
- Jet v_2 {FTPC EP}
- Jet v_2 {ZDC-SMD EP}

• Jet v_2 {FTPC} is non-zero.

 \rightarrow Pathlength-dependent parton energy loss

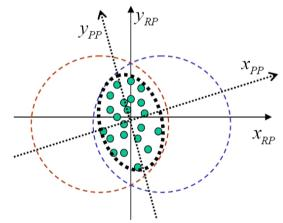
- No clear centrality dependence outside statistical uncertainties.
- Caveat: Reconstructed jet energy has slight dependence on centrality

Jet v_2 vs Reconstructed Jet p_T



Jet Definition: HT trigger $E_T > 5.5$ GeV constituent $p_T^{cut} = 2$ GeV/c

- Jet v_2 {TPC EP}
- Jet v_2 {FTPC EP}
- Jet v_2 {ZDC-SMD EP}



Jet v₂{FTPC} > Jet v₂{ZDC-SMD}
→ In single-particle v₂ measurements, this difference is attributed to flow in participant plane vs. reaction plane, v₂(PP) > v₂(RP)
→ Jet energy loss sensitive to geometry in participant frame?



• The correlation between reconstructed jets and the reaction plane / 2nd-order participant plane has been measured.



- The correlation between reconstructed jets and the reaction plane / 2nd-order participant plane has been measured.
- Jet event plane bias is reduced by using detectors at forward rapidities for event plane determination.



- The correlation between reconstructed jets and the reaction plane / 2nd-order participant plane has been measured.
- Jet event plane bias is reduced by using detectors at forward rapidities for event plane determination.
- Non-zero reconstructed jet v_2 {FTPC} is observed.

 \rightarrow Indicative of pathlength-dependent parton energy loss.



- The correlation between reconstructed jets and the reaction plane / 2nd-order participant plane has been measured.
- Jet event plane bias is reduced by using detectors at forward rapidities for event plane determination.
- Non-zero reconstructed jet v_2 {FTPC} is observed.

 \rightarrow Indicative of pathlength-dependent parton energy loss.

• Measurements of jet v_2 with respect to the event plane measured at forward rapidities show...

 \rightarrow The bias towards unmodified jets is largely due to the trigger requirement.

 \rightarrow Within the kinematic regions studied, jet v_2 increases with p_T and is roughly independent of centrality.



- The correlation between reconstructed jets and the reaction plane / 2nd-order participant plane has been measured.
- Jet event plane bias is reduced by using detectors at forward rapidities for event plane determination.
- Non-zero reconstructed jet v_2 {FTPC} is observed.
 - \rightarrow Indicative of pathlength-dependent parton energy loss.
- Measurements of jet v_2 with respect to the event plane measured at forward rapidities show...
 - \rightarrow The bias towards unmodified jets is largely due to the trigger requirement.
 - \rightarrow Within the kinematic regions studied, jet v_2 increases with p_T and is roughly independent of centrality.
- Can be used to further constrain theories of pathlengthdependent parton energy loss and parton-medium interactions.



Backup

15 August 2012

Jet v₂ in STAR – A. Ohlson

15

Event Plane Calculations



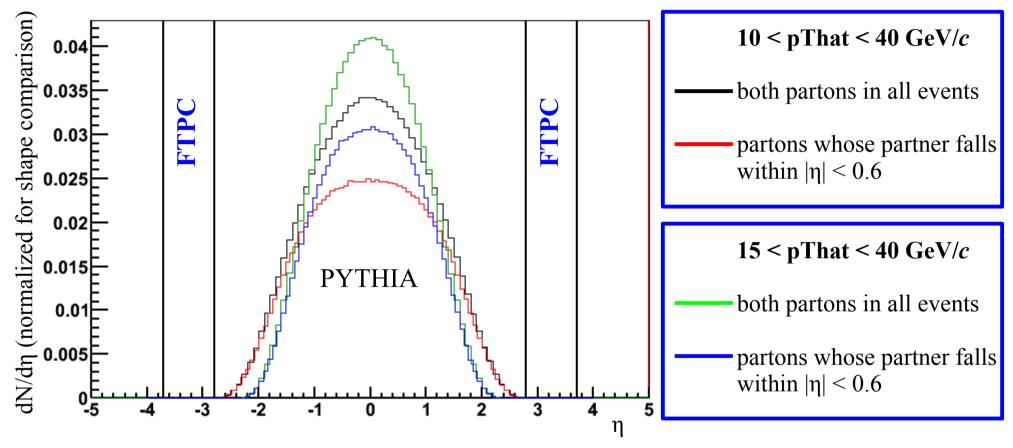
• TPC: $0.2 < p_T^{track} < 2.0, p_T^{track}$ -weighting

Corrections: φ-weighting

- FTPC: $0.2 < p_T^{track} < 2.0, p_T^{track}$ weighting Corrections: recentering, shifting
- ZDC-SMD

Corrections: recentering, shifting

Does the recoil jet hit the FTPC?

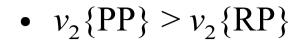


- For pThat > 10 GeV/c, in 2M events, < 10 partons point towards the η region covered by the FTPC
- For pThat > 15 GeV/c, in 2M events, 0 partons point towards the η region covered by the FTPC

AR

Participant vs. Reaction Plane





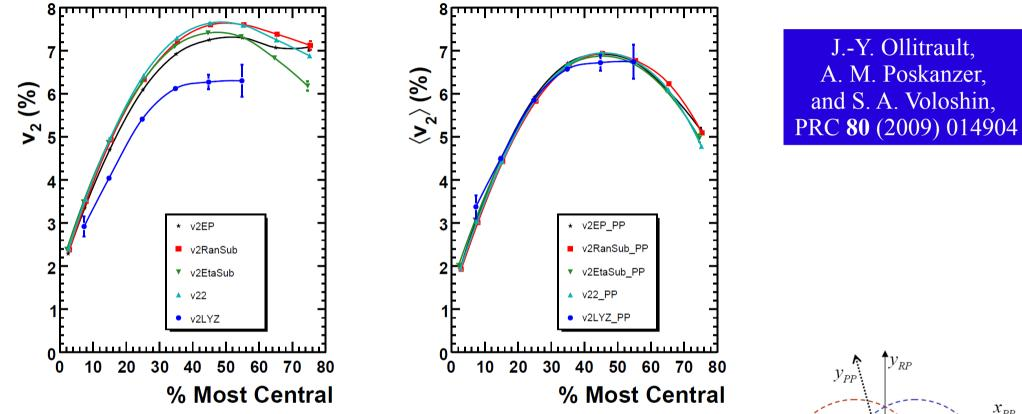
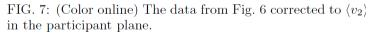
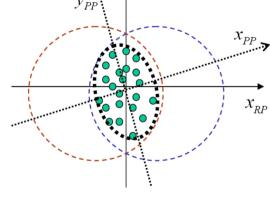


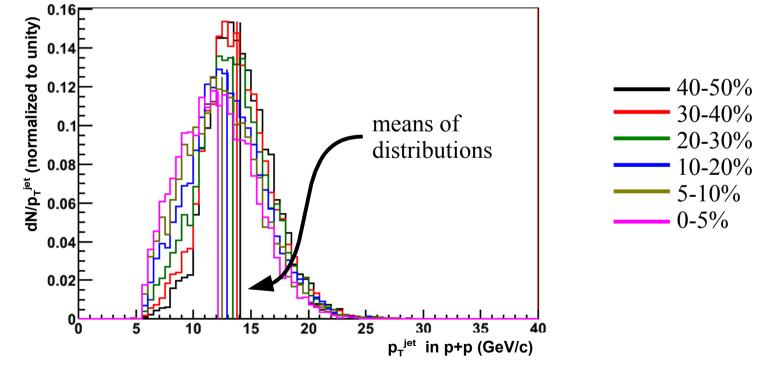
FIG. 6: (Color online) The values of v_2 from various analysis methods vs centrality. Both the upper lines [3] and the lower line [25] are STAR data.





Reco. Jet p_T vs. Centrality

- Embed p+p HT trigger jets into Au+Au minimum bias events
- Reconstructed jet energy of embedded jets: $10 < p_T^{jet} < 15 \text{ GeV/c}$
- Distribution of p+p jet energies (reconstructed before embedding, with $p_T^{cut} = 0.2 \text{ GeV/c}$):



 Reconstructing jets in Au+Au samples slightly higher parton energies in peripheral events than in central (by ~2-5 GeV)

15 August 2012